### Locating Potential Partners

Rest of State (Centers and Family Child Care Homes) and NYC Family Child Care Homes, http://www.ocfs.state.ny.us/main/childcare/ccfs\_ template.asp

NYC Centers, <u>https://a816-</u> healthpsi.nyc.gov/ChildCare/ChildCareList.do Available for download







## Locating Partners Step 2

Your Center Based and Family Child Care **Partners** will need to serve infants and toddlers who could receive **child care subsidies**.







# Subsidy SLOTS by Age and County

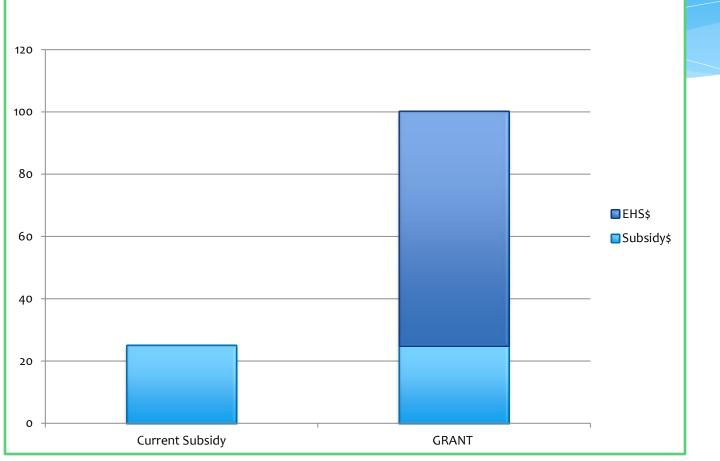
	Low Incor	ne 🛛			Temporary Assistance				Total
8	Birth up to 1 yr	1 yr up to 2 yrs	2 yrs up to 3 yrs	Total	Birth up to 1 yr	1 yr up to 2 yrs	2 yrs up to 3 yrs	Total	
Albany	65	128	166	569	46	86	78	210	779
Allegany	6	12	18	36	1 127	2	3	5	41
Broome	31	60	88	179	14	27	37	78	257
Cattaraug	26	47	48	121	1	3	1	5	126
Cayuga	24	38	54	116	5	6	7	18	134
Chautauq	48	80	96	224	19	26	30	75	299
Chemung	23	51	46	120	8	8	10	26	146
Chenango	7	15	14	36	2	4	6	12	48
Clinton	9	12	17	38	2	5	5	12	50







## Early Head Start Child Care Partnership









### **Questions So Far?**




\* Use the chat box to type in your questions.

 We will answer them at the end of the data points presentation.



















#### State and Territory Profile - New York

This profile highlights a current innovative effort to promote a subsidy system that is child-focused, family friendly, and fair to providers. It also provides demographic information, Early Care and Education (ECE) program participation and funding, subsidy innovation and program integrity information, program quality improvement activities, and professional development and workforce initiatives. Sources and links are provided at the end of the document.

#### **Highlight of Innovative Effort**

New York State Office of Children and Family Services (OCFS) created the Child Care Fraud Prevention and Detection Incentive Program in April 2012, a competitive grants program totaling \$1.3 million, to provide counties in New York State with resources they need to detect, prosecute, and prevent child care subsidy fraud. Mini-grants ranging from \$40,000 to \$100,000 were awarded to 19 counties plus the City of New York; maximum awards were tiered according to child population. Funds for this 12-month initiative are intended to be flexible and responsive to county needs and experience—launching fraud detection work in some counties and expanding it in others. Outcomes will be evaluated against each awardee's goals for fraud detection and prevention.

#### Demographics<sup>1</sup>

#### **Total Population 12 and Under**

Under 3-Years Old: 693,268 3 and 4-Years Old: 462,554 5 through 12-Years Old: 1,881,574



Links

available





Nationally, 23% of children lived in poverty in 2011, says the 2013 *KIDS COUNT Data Book*. Poverty rates for children age 5 and younger are even higher, at 26%.

### datacenter.kidscount on







Q. Will Early Head Start Child care Partnership funding be targeted to areas of high poverty?

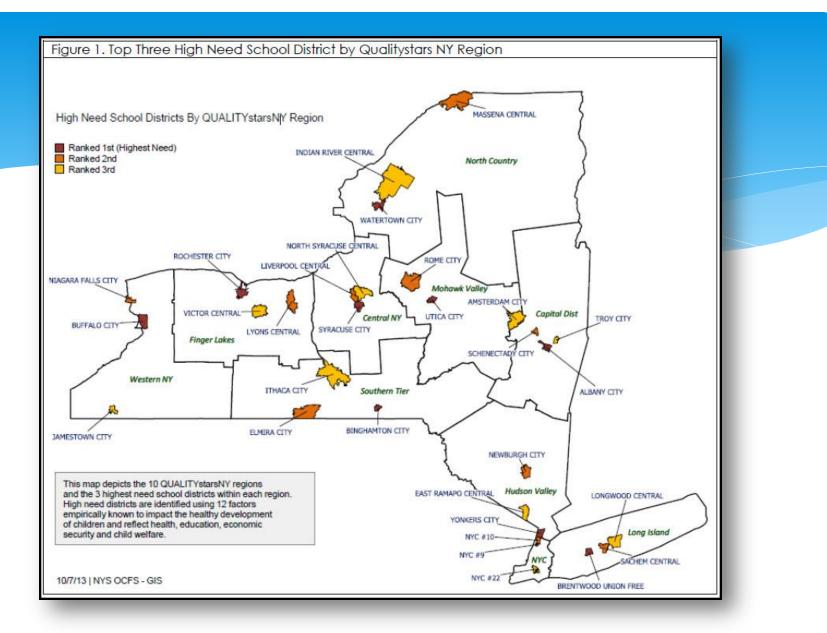
A. Applicants who propose to fill most of their funded EHSCC partnership slots with children from zip codes of concentrated poverty will have a **competitive advantage**.

\*\*\*A list of high poverty concentration zip codes will be included in the FOA.\*\*\*















### **Overview of Data Resources**

- \* 2012 Touchstones Data Book (maps)
- \* KWIC (trends & graphing)
- \* School District maps & data
- \* Census & American Community Survey
- \* Diversity Data Kids (metro areas)
- \* KIDSCOUNT Data Center







### Local Resources for Data

\* Head Start Program Information Report
\* Your Agency's Needs Assessment
\* Child Care Resource & Referral Agencies
\* Community Action Agencies Reports
\* Infant / Toddler Coalition
\* Maternal / Infant Coalition







# What shows **NEED** in your Community?













### What shows need?

Infants & toddlers do not live alone, they live in families and they grow up in neighborhoods and schools.

Describe your community as a place where infants and toddlers live & grow.





